Name: Type:

Type: Pendant Light
Designed by: LCM MARIN Design Studio

DOUBLE



DESCRIPTION

Double, a collection of pendent, table, and floor lights, is based on a shape consisting of two elements made from two different materials – glass and lightweight aluminium. These elements depend on one another to generate a unique and consonant form. The glass globe terminating in a metal ring provides a suggestive effect, with the handle on top alluding to the idea of transporting the light.

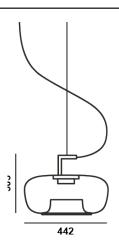
TECH. DESCRIPTION

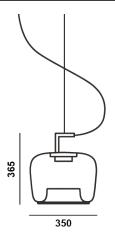
The luminaire consists of a glass shade, metal frame with integrated LED module, metal caps, metal printout on the lower edge of the screen, supply cable and steel cable. The luminaire is suspended from the ceiling canopy by means of a supporting steel cable.



CERTIFICATES







Product ID: PC1293

Construction Specifications Weight:

Construction material:

Cord Length: Mounting: Environment:

ELECTRICAL SPECIFICATIONS

Input voltage [V]:
Frequency [Hz]:
Max. power [W]:
Coverage IP:
Socket:
Light source:
Energy class:

Double - short

4.8 kg Glass, metal 2,200 mm Ceiling Indoor

100 - 240 V 50-60 Hz 9 W 20 LED module

-Е

Product ID: PC1294

Double - medium

6.8 kg Glass, metal 2,200 mm Ceiling Indoor

100 - 240 V 50-60 Hz 9 W 20 LED module -E



Name: Type:

Designed by:

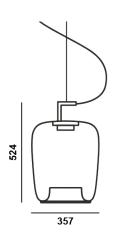
DOUBLE

Pendant Light LCM MARIN Design Studio



CERTIFICATES





Product ID: PC1295

CONSTRUCTION SPECIFICATIONS

Weight:

Construction material:

Cord Length: Mounting:

Environment:

ELECTRICAL SPECIFICATIONS

Input voltage [V]: Frequency [Hz]: Max. power [W]: Coverage IP: Socket:

Light source:

Energy class:

Double - long

6.8 kg Glass, metal 2,200 mm

Ceiling Indoor

100 - 240 V 50-60 Hz 9 W

20

LED module

Ε




Name: Type: Designed by: **DOUBLE**Pendant Light
LCM MARIN Design Studio

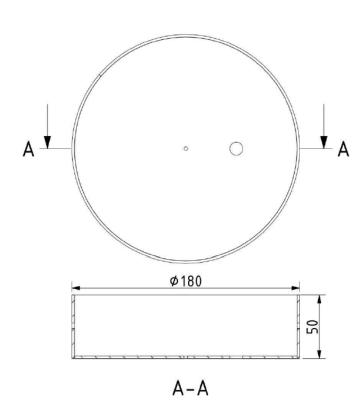


CEILING CANOPY

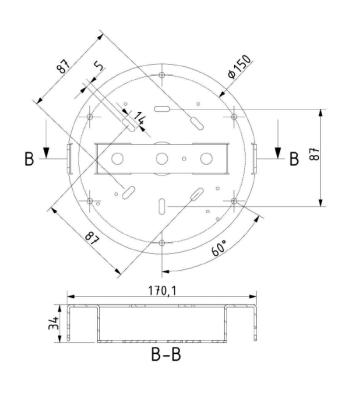
Dimensions Ø x w [in/mm] Weight [kg] Material $7.08" \times 2" / 180 \times 50 \text{ mm}$ 1.3 kg metal



Drawing



Hole Placement





Name: Type: Designed by:

DOUBLE Pendant Light LCM MARIN Design Studio

CEDV2854



PRODUCT DETAILS

Transparent glass	A	CGC23
Smoke grey - tranparent glass	A	CGC516
Smoke brown - transparent glass	A	CGC538
Opaline - transparent glass	A	CGC38
Triplex opal	A	CGC39
Glass Surface		
Glossy surface	A	CGSU66
Body Finishes		
Metal - black matte powder coating with structure	A	CCS2673
Canopy Finishes		
Metal - black matte powder coating with structure	A	CCSC2674
Cable colour		
Textile cable - black	А	CECL519
LED Source		
24V, LED, 9W, 2700K, 1064lm, RA90+, DIM	Α	LEDS2866
Dimmable version		
Non-dimmable version	A	CEDV1457
RF system - remote control version	Α	CEDV1461
PWM signal	A	CEDV1459
1-10V	А	CEDV1460
DALI version	A	CEDV1458
AC phase cut	Α	CEDV1730



CASAMBI CBU-PWM4 - SURCHARGE